# WindObserver 70

# Ultrasonic Anemometer



## **Key Features**

- FAA & CAA accepted\* for airport applications Calibration traceable to national standards
- Heating power 7A @24VAC or DC (1W/cm2)
- 0-70m/s wind speed range
- 0-359° wind direction range (no dead band)
- IP66 rated stainless steel construction
- Optional base mounts/cable exit
- Averaging/gusts to WMO guidelines

The WindObserver 70 is a solid state, heated ultrasonic anemometer designed for use within the aviation industry and for more extreme weather conditions. The sensor has been accepted for service by both the FAA Federal Aviation Administration (USA) and the CAA Civil Aviation Authority (UK) for the observation and reporting of surface wind. This WindObserver meets the requirements of Annex 3 to the Convention on International Civil Aviation Organization (ICAO) when supplied as part of a suitable AWOS\*.

With 150 Watts of electrical heating in the anemometer head producing 1 Watt/cm<sup>2</sup> and tested in accordance with MILSTD810F, the unit is particularly suited to operate as part of Aviation Automatic Weather Observing Systems, which are often exposed to extreme weather conditions. Manufactured from stainless steel with no moving parts the sensor requires no on-site calibration and minimal maintenance.

Customer selectable vector rolling average and 3 second gust in accordance with WMO -No. 8 Seventh Edition 2008 ISBN 978-92-63-10008-5.

\*Accepted by the FAA & CAA for the observation and reporting of surface wind as part of a suitable AWOS (Automatic Weather Observing System)



#### WIND SPEED

Range	0 - 70 m/s (0-156mph)
Starting threshold	0.01 m/s
Accuracy	±2% @12 m/s
Resolution	0.01 m/s
Offset	±0.01 m/s

#### **DIRECTION**

Range	0 - 359°
Dead band direction	None
Accuracy	±2° @12 m/s
Resolution	1°

#### **MFASURFMENT**

Ultrasonic output rate	1 - 4Hz
Parameters	UV, Polar, NMEA
Units	m/s, knots, mph, kph, ft/min
Average (Selectable)	Rolling average - 1, 2, 10 m.n, Gust - 3s
Block average	0-3600s

#### **POWER REQUIREMENT**

Anemometer only	9 - 30 VDC (60mA max, 50mA average)
Heating	Max 7A @24 VAC or DC

#### **DIGITAL OUTPUT**

Communication (Operat'n)	RS422/RS485 full duplex/half duplex
Baud Rates	1200, 2400, 4800, 9600, 19200, 38400
Formats	8 bit data; odd, even or no parity
Anemometer status	Supplied as part of standard message

#### **MECHANICAL**

External construction	Stainless steel 316
Size	Refer to diagram overleaf
Weight	1.7kg (with 2m cable) 1.3kg (with connector)

#### **ENVIRONMENTAL**

Protection class	IP66 (NEMA4X)
Humidity	0% to 100%
Operating temperature	-55°C to +70°C (with heating)
Precipitation	300mm/hr
EMC	EN 61326-1: 2013, EN60945:2002
Icing	MILSTD810F Method 521.2 Procedure I

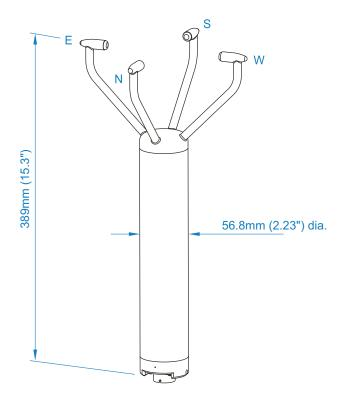
#### **APPROVALS**

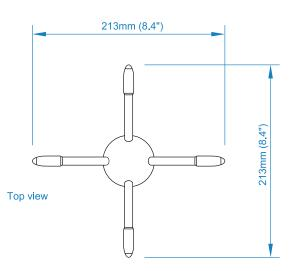
Standards	Traceable to national standards
Site Calibration	None required. Integrity check unit (Zero wind) supplied as optional extra



# **Typical Applications**

- Aviation Weather Observing Systems
- Aircraft Landing Systems
- Remote Meteorological Systems
- Helicopter Landing Pads
- Transport Safety





Note: Optional base mounts and cable exit options are available.

Specifications may be subject to change without prior notice.



#### **Gill Instruments Limited**

Saltmarsh Park, 67 Gosport Street Lymington, Hampshire SO41 9EG United Kingdom

Tel: +44 (0) 1590 613 500 Fax: +44 (0) 1590 613 501 contact@gillinstruments.com



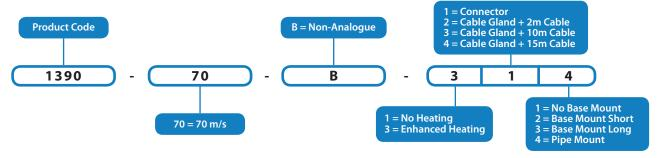
www.gillinstruments.com

1390-0033 - Iss 5

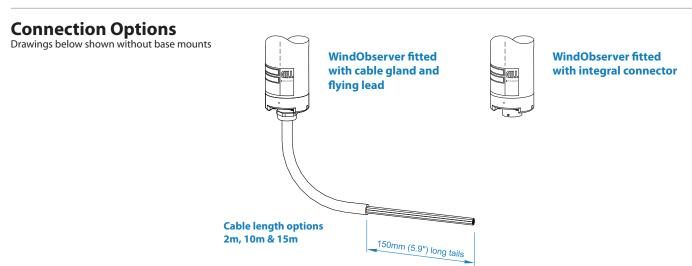
Copyright © Gill Instruments 2017



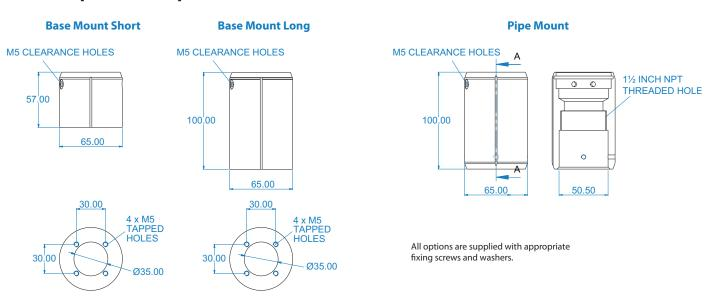
### **WindObserver Product Numbers Explained**



Product options may be model specific. Consult the Gill sales team for availability



### **Base & Pipe Mount Options**



#### **Gill Instruments Limited**

Saltmarsh Park, 67 Gosport Street Lymington, Hampshire SO41 9EG United Kingdom

Tel: +44 (0) 1590 613 500 Fax: +44 (0) 1590 613 501 contact@gillinstruments.com

